# Bootlin comments on the training evaluation

The document below contains the evaluation of participants to a "Linux kernel driver development" training course delivered online by Bootlin in July 2021.

A number of these comments are negative and point out that the attendees were expecting a general introduction to Linux, and not an advanced course on Linux kernel driver development.

While we regret the negative feedback, Bootlin believes that there has been insufficient communication between our customer and the training participants on the contents of the training, and an incorrect assessment of the learning objectives of the participants which should have instead followed our "Embedded Linux system development" course.

Indeed, Bootlin believes it was clear from the start that the topic of the course was Linux kernel driver development, and not an introduction course to Embedded Linux. In particular:

- The agenda as well as the complete training materials for all Bootlin courses are publicly available, so attendees are able to read the training materials prior to the course, and make sure that the course corresponds to their learning objectives.
- The agenda of our Linux kernel driver development course points out several requirements, one of which being "Familiarity with embedded Linux development".
   Our prerequisites suggest to follow our "Embedded Linux course" or to have the corresponding knowledge.

Another feedback from this evaluation form is that the on-line training does not include practical labs done by the participants. However:

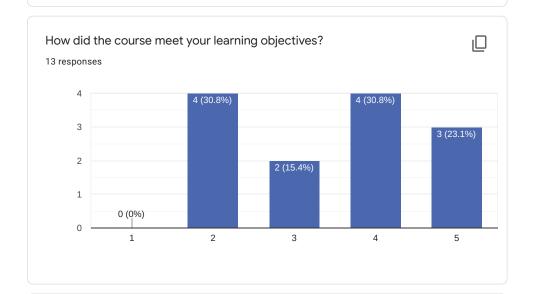
- This is made very clear in our agenda and training offering, that due to the logistic difficulties of providing hardware platforms in the context of on-line courses, the practical labs are replaced by demonstrations done by the trainer.
- All the details (list hardware accessories, links to purchase them, instructions) are
  provided to the participants to allow them to reproduce the practical demonstrations.
  We also provide an instant messaging channel dedicated to the training course,
  using which the participants can get support from the trainer when trying to
  reproduce the practical demonstrations. For this training course, only one participant
  joined the instant messaging channel, and no message or question was ever asked
  by any of the participants.

The exact same trainer delivered the exact same course, to another group of engineers from the same customer just a month before (June 2021), and received positive feedback: <a href="https://bootlin.com/feedback/training/2021/kernel-online/2021-06-24b.pdf">https://bootlin.com/feedback/training/2021/kernel-online/2021-06-24b.pdf</a>

# Bootlin training course evaluation

13 responses

**Publish analytics** 



#### Comments and suggestions

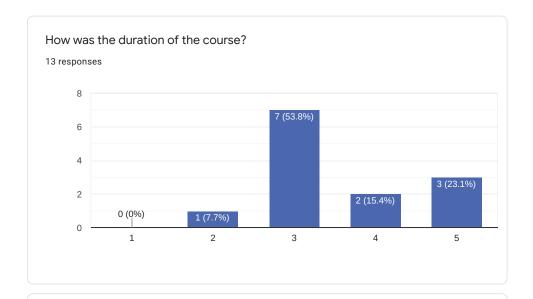
4 responses

Our linux basic knowledge was almost zero. The training not explained entire linux architecture, the slides have to much text. I don't think that I learned something useful about linux...

A lot of interesting theory and working examples, but to strength achieved knowledge need practice by myself with real hardware.

No clear guideline how to prepare to the training (how prepare environment, what kind of cables prepare to use beagle, etc. - it is in presentation, but it should be explicitly written).

A lot of knowledge, but It was hard to follow up, easy to get distracted. Often jumping between very specific topics without a general view beforehand therefore it was easy to get lost. As most (80-90%) of the attendees claimed they had no experience in linux kernel I expected that (at least for first 1-2 days) we will get a very basic info just to get us on board. Instead the training was following the slides that were designed for people with experience - not adjusting for actual audience. But maybe that's only me:)



2 responses

The course duration is ok. But brakes of 15 min every one hour are too long and are distractive.

Accurate

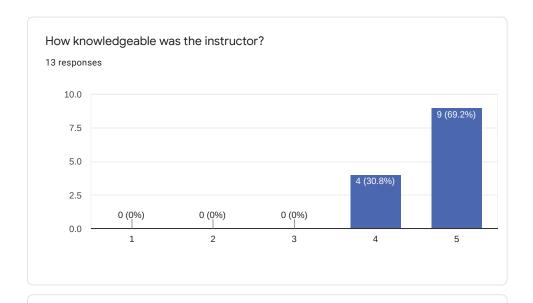


## Comments and suggestions

2 responses

Slides have too much text inside. There are not many pictures or graphs showing how linux is designed and how it is working.

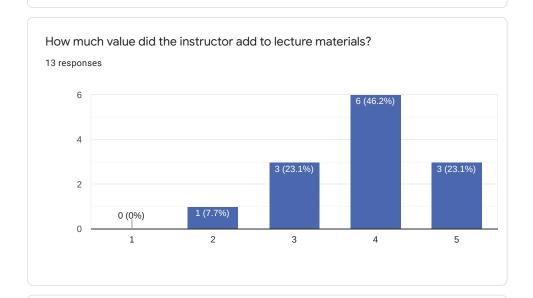
Very useful, I'll use them during self practice with real hardware on my desk.



2 responses

I think that instructor is knowledgeable but training is definitely bad prepared.

As topic was new for me, I would say He is guru for me :-) I'll not hesitate to ask him for any clarification during my self practice ( I hope he will be available for some time )



## Suggestions and comments

0 responses

No responses yet for this question.

# How useful were the practical demos? 13 responses 4 3 2 1 (7.7%) 1 2 3 4 5

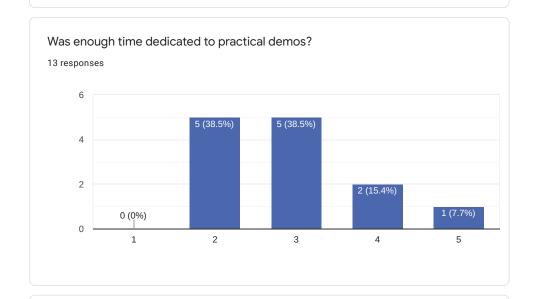
#### Comments and suggestions

3 responses

Some homework task between training sessions would help to digest the practical knowledge better.

It would be better to do practical things together with trainer

Not very useful. To learn anythink every participant shall have at least virtual machine but we have nothing... Looking what the instructor is doing is wasting time.

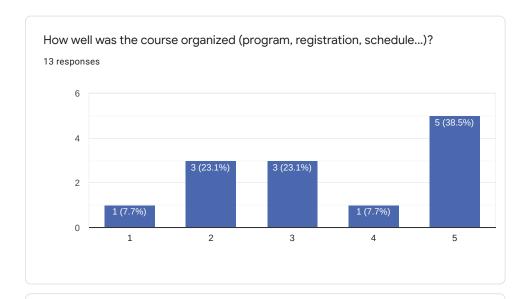


#### Comments and suggestions

2 responses

Same as above, let's say an hour of homework between the sessions would help in understanding the material.

Pratical demos should be practical. But they were like a lecture...

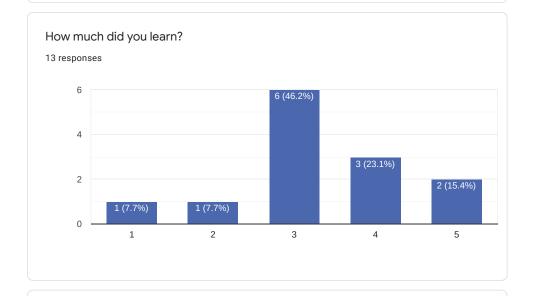


3 responses

I think it would be better if every participant had to do a lab, not just watch

as told previously , lack of good introduction

see first comment



# Comments and suggestions

0 responses

No responses yet for this question.



2 responses

For now in my regular work it's not useful at all but other side it fully covers my interests and hopefully will be a part of my future project.

we are not using linux in daily job , but good knowledge extention

What part(s) of the course did you like most?

2 responses

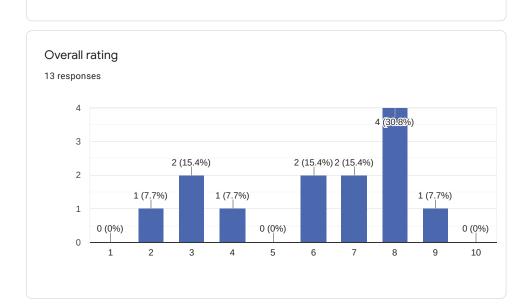
demos

All was very interesting

What part(s) of the course did you like least?

1 response

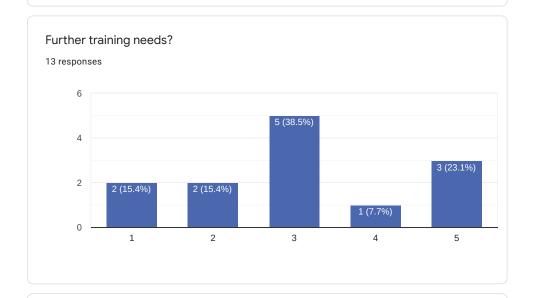
None





0 responses

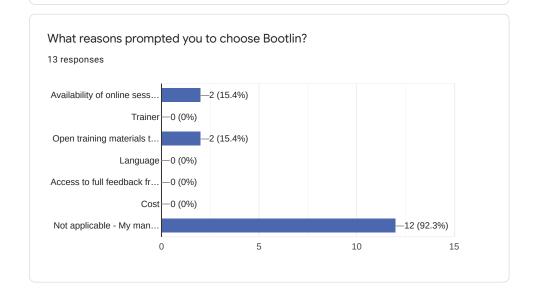
No responses yet for this question.

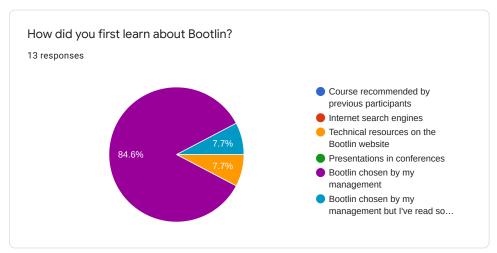


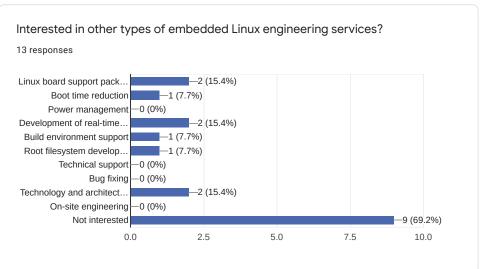
#### Comments

1 response

eg. Yacto, Buildroot, in general full scope of embedded linux topcs , but for now all is depending on management decision and project needs







#### Comments and expectations

1 response

To be honest for next time - at the beginning show how linux architecture is designed, what specific system folders are responsible for. Use more pictures and graphs instead of raw text. Give every participant the Virtual machine to follow the instructor and to do practical lab on its own. Looking all the time what instructor is doing is only a wasting of time.

This content is neither created nor endorsed by Google. Report Abuse - Terms of Service - Privacy Policy

Google Forms